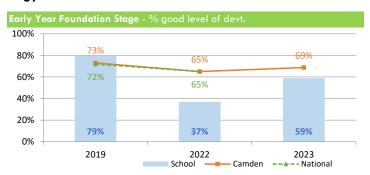
2022-23 Primary school summary

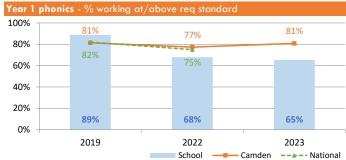
Argyle

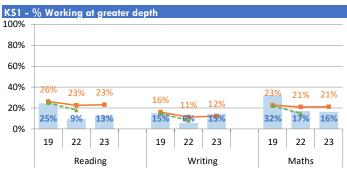




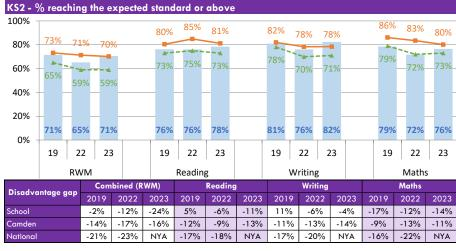
Disadvantage gap	Reading				Writing		Maths			
	2019	2022	2023	2019	2022	2023	2019	2022	2023	
School	-10%	41%	-7%	-2%	34%	12%	-15%	33%	-7%	
Camden	-11%	-9%	-14%	-15%	-13%	-16%	-12%	-13%	-18%	
National	-16%	-21%	NYA	-18%	-22%	NYA	-17%	-21%	NYA	





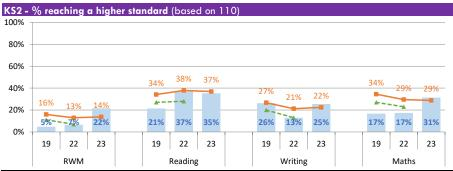


Disadvantage	Reading				Writing		Maths			
gap	2019	2022	2023	2019	2022	2023	2019	2022	2023	
School	1%	26%	7%	8%	2%	-5%	8%	2%	-5%	
Camden	-10%	-16%	-16%	-9%	-10%	-12%	-9%	-10%	-12%	
National	-14%	-13%	NYA	-10%	-7%	NYA	-12%	-11%	NYA	

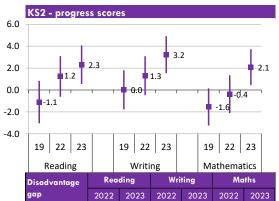


2023 school + Camden KS2 results DO exclude provisional discounting. 2023 national results do not yet exclude discounting.

* combined measure - scaled score of 100 or more in reading and maths tests, and 'working at expected' for writing teacher assessments



Disadvantage gap	Combined (RWM)			Reading			Writing			Maths		
	2019	2022	2023	2019	2022	2023	2019	2022	2023	2019	2022	2023
School	6%	-10%	-14%	-8%	-14%	-16%	-14%	-10%	-16%	-27%	6%	-14%
Camden	-14%	-13%	-11%	-17%	-18%	-20%	-15%	-16%	-13%	-20%	-19%	-16%
National	-8%	-6%	NYA	-14%	-16%	NYA	-13%	-10%	NYA	-16%	-15%	NYA



Disadvantage	Keu	unig	WIII	illy	Mullis		
gap	2022	2023	2022	2023	2022	2023	
School	-1.11	-2.14	0.57	-0.22	-0.81	-2.76	
Camden	-0.52	-1.48	-0.81	-1.25	-0.91	-0.97	
National	-1.24	NYA	-1.15	NYA	-1.69	NYA	